















MCCLINTOCK BUILDING MCC

SYMBOLS KEY

-  Entrance
-  Automatic Door Opener
-  Building Ramp Access Available
-  Accessible Parking, # of spaces
-  Van Accessible Parking, # of spaces
-  Car Accessible Parking, # of spaces
-  Crosswalk
-  Audible Signal / Traffic Signal
-  Access Route. Walkway or ramp having a slope < 1"/ft with level landings every 30'
-  Building Ramp
-  A building with one or more grade level or ramped entrances
-  A building with one or more accessible entrances but with limited access to all floors
-  A building with no grade level or ramped entrances
-  Wheelchair lift entrance.
-  Curb Access

ACCESSIBILITY INFO

Enter via main entrance on the East side of the building. Side Entrance on the West side of the building

